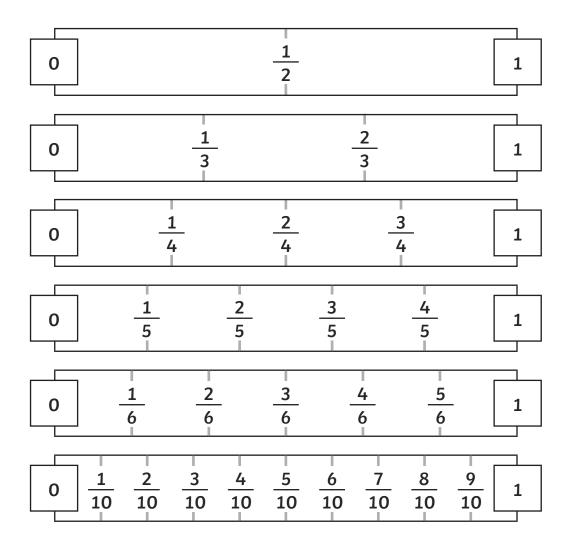
Equivalent Fractions

Using the fraction lines on the left, work out the equivalent fractions:



1.
$$\frac{1}{2}$$
 = $\frac{1}{6}$

2.
$$\frac{2}{3} = \frac{2}{6}$$

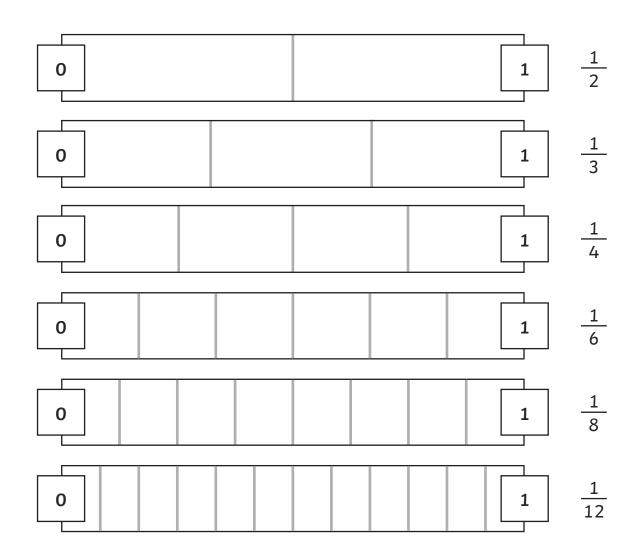
$$4. \ \ \frac{1}{3} = \frac{1}{6}$$

6.
$$\frac{4}{5} = \frac{10}{10}$$



Equivalent Fractions

First, divide each line according to the denominator shown. Then, use each fraction line to find the equivalent fractions.



1.
$$\frac{6}{12} = \frac{2}{2}$$
 2. $\frac{3}{4} = \frac{1}{4}$

3.
$$\frac{2}{12} = \frac{4}{12}$$
 4. $\frac{4}{4} = \frac{6}{8}$

5.
$$\frac{4}{3} = \frac{1}{3}$$
 6. $\frac{5}{6} = \frac{10}{3}$

7.
$$\frac{2}{3} = \frac{8}{3}$$
 8. $\frac{1}{3} = \frac{2}{12}$

Challenge:

Using what you've learnt about the equivalence between the fractions above, can you work out these equivalent fractions?

9.
$$\frac{1}{3} = \frac{1}{9}$$
 10. $\frac{7}{8} = \frac{1}{16}$

11.
$$\frac{5}{12} = \frac{10}{12}$$
 12. $\frac{2}{3} = \frac{10}{9}$

12.
$$\frac{2}{3} = \frac{2}{9}$$

Equivalent Fractions

Work out these equivalent fractions:

1.
$$\frac{2}{3} = \frac{\boxed{}}{6}$$

1.
$$\frac{2}{3} = \boxed{ }$$
 2. $\frac{4}{6} = \frac{2}{4}$ 3. $\frac{1}{5} = \frac{4}{5}$ 4. $\frac{1}{4} = \boxed{ }$ 5. $\frac{4}{6} = \frac{8}{12}$ 6. $\frac{2}{6} = \frac{1}{6}$

In your own words, explain how to find an equivalent fraction.

Now, work out these equivalent fractions:

9.
$$\frac{5}{6} = \frac{24}{24}$$

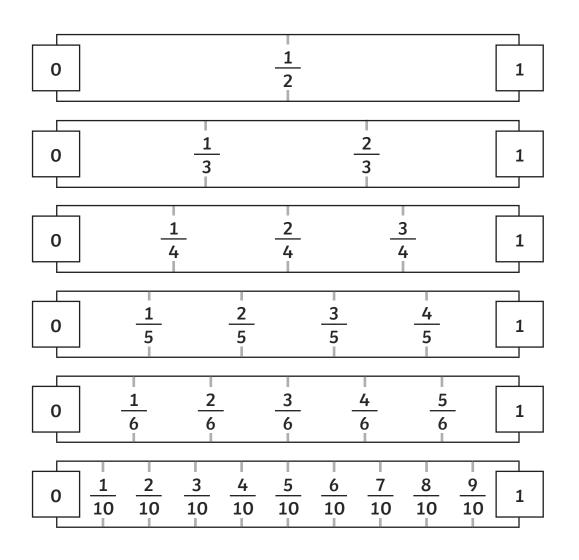
10.
$$\frac{14}{8} = \frac{14}{56}$$

7.
$$\frac{6}{3} = \frac{2}{3}$$
 8. $\frac{1}{16} = \frac{3}{8}$ 9. $\frac{5}{6} = \frac{1}{24}$ 10. $\frac{1}{8} = \frac{14}{56}$ 11. $\frac{4}{7} = \frac{1}{28}$ 12. $\frac{9}{13} = \frac{45}{13}$

12.
$$\frac{9}{13} = \frac{45}{1}$$

Sam says that $\frac{2}{3}$ is equivalent to $\frac{3}{9}$. Is he correct? Explain your answer.

Equivalent Fractions Answers



$$1. \ \, \frac{1}{2} = \boxed{\frac{3}{6}}$$

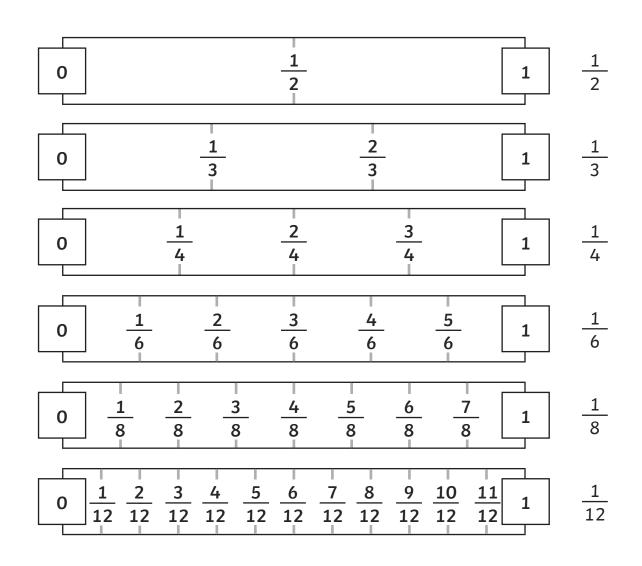
3.
$$\frac{1}{5} = \frac{2}{10}$$

2.
$$\frac{2}{3} = \frac{4}{6}$$

4.
$$\frac{1}{3} = \frac{2}{6}$$



Equivalent Fractions Answers



1.
$$\frac{6}{12} = \frac{1}{2}$$
 2. $\frac{3}{12} = \frac{1}{4}$

2.
$$\frac{3}{12} = \frac{1}{4}$$

3.
$$\frac{2}{6} = \frac{4}{12}$$
 4. $\frac{3}{4} = \frac{6}{8}$

5.
$$\frac{4}{12} = \frac{1}{3}$$
 6. $\frac{5}{6} = \frac{10}{12}$

$$6. \ \, \frac{5}{6} = \frac{10}{12}$$

7.
$$\frac{2}{3} = \frac{8}{12}$$
 8. $\frac{1}{6} = \frac{2}{12}$

8.
$$\frac{1}{|\mathbf{6}|} = \frac{2}{12}$$

Challenge:

Using what you've learnt about the equivalence between the fractions above, can you work out these equivalent fractions?

9.
$$\frac{1}{3} = \frac{3}{9}$$

9.
$$\frac{1}{3} = \frac{3}{9}$$
 10. $\frac{7}{8} = \frac{14}{16}$

11.
$$\frac{5}{12} = \frac{10}{24}$$

11.
$$\frac{5}{12} = \frac{10}{24}$$
 12. $\frac{2}{3} = \frac{6}{9}$

Equivalent Fractions Answers

Work out these equivalent fractions:

1.
$$\frac{2}{3} = \frac{4}{6}$$

3.
$$\frac{1}{5} = \frac{4}{20}$$

1.
$$\frac{2}{3} = \frac{4}{6}$$
 2. $\frac{4}{8} = \frac{2}{4}$ 3. $\frac{1}{5} = \frac{4}{20}$ 4. $\frac{1}{4} = \frac{3}{12}$ 5. $\frac{4}{6} = \frac{8}{12}$ 6. $\frac{2}{12} = \frac{1}{6}$

5.
$$\frac{4}{6} = \frac{8}{12}$$

6.
$$\frac{2}{12} = \frac{1}{6}$$

In your own words, explain how to find an equivalent fraction.

Pupil's own response.

Now, work out these equivalent fractions:

9.
$$\frac{5}{6} = \frac{20}{24}$$

7.
$$\frac{6}{9} = \frac{2}{3}$$
 8. $\frac{6}{16} = \frac{3}{8}$ 9. $\frac{5}{6} = \frac{20}{24}$ 10. $\frac{2}{8} = \frac{14}{56}$ 11. $\frac{4}{7} = \frac{16}{28}$ 12. $\frac{9}{13} = \frac{45}{65}$

11.
$$\frac{4}{7} = \frac{16}{28}$$

12.
$$\frac{9}{13} = \frac{45}{65}$$

Sam says that $\frac{2}{3}$ is equivalent to $\frac{3}{9}$. Is he correct? Explain your answer.

He is incorrect. Accept any explanation that correctly explains why $\frac{2}{3}$ is not equivalent to $\frac{3}{9}$. For example, Sam is wrong because to make the denominators equal (9) 3 would need to be multiplied by 3. 2 multiplied by 3 is 6 so $\frac{2}{3}$ is equivalent to $\frac{6}{9}$.